



Scottish Fold

The Scottish Fold is a breed of cat with a round face and distinctive, forward-folded ears. In 1961, a kitten was born with a mutation that gave it a fold in the ears, and this cat's descendents eventually were used in a breeding program in the United States, establishing the breed. Scottish Folds can be shortor long-haired, and have straight or folded ears. This paper craft model is based on a short-haired, folded-ear Scottish Fold kitten.









*Assembly instructions on pages 1 and 2, and pattern on page 3.

Assembly Instructions

- 1) Carefully cut out the parts.
- 2) Fold along the dotted lines, making mountain or valley folds as indicated.
- 3) Follow the order indicated in the instructional diagrams, and attach the parts to assemble. (Read the Explanation of Symbols for more information.)
- 4) Your paper craft model is finished!

Tools

Scissors, glue (We recommend craft glue.)

Caution

Keep scissors and glue away from small children. Be careful not to cut your fingers when using scissors. Fold the folding lines before gluing.

Explanation of Symbols



Cut line



Mountain fold



Valley fold









Glue the parts together in the order indicated by the numbers.



△ Glue tabs with symbols and part names

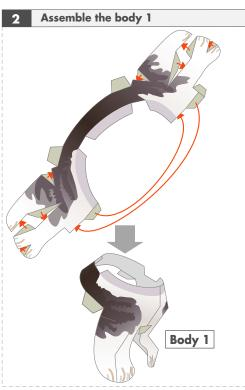
These tabs are to be glued onto the matching parts, which name is indicated on the tab.

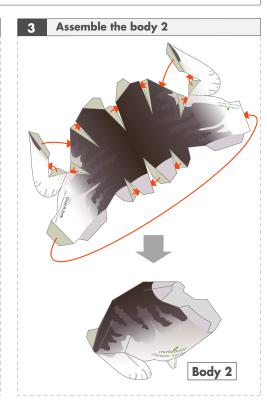


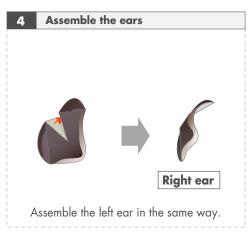


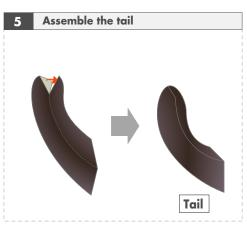
Assembling the Scottish Fold

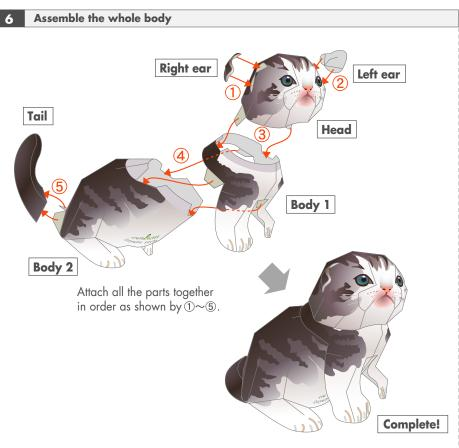












>>PAGE02



